

# The grapevine Pectin Methylesterases gene family and its involvement in Botrytis bunch rot control

Jorge Lagreze <sup>1,2</sup>, Marco Moretto <sup>2</sup>, Tomás Matus <sup>3</sup>, Claudio Moser <sup>2</sup>, Giulia Malacarne <sup>2\*</sup>

<sup>1</sup>Center Agriculture Food Environment (C3A), University of Trento/Fondazione Edmund Mach, via E. Mach 1, 38098, San Michele all/Adige (TN), Italy. <sup>1</sup>Research and Innovation Center, E. Mach Foundation, Via E. Mach 1, 38098, San Michele all/Adige (Trento), Italy. <sup>1</sup>SystBio, Campus Burjassof Tetrento, José Beitrán, 7, 46980 Válencia Taterna, Spain.

#### ABSTRACT

Plant Pectin Methylesterases (PMEs) represent a group of tissue-specific and developmentally regulated proteins. The gene family is involved in the plant cell wall (CW) remodelling process, by the control of the degree of cell wall pectin methylesterification. Pectin methylesterification also influences the susceptibility to pathogens including Botrytis cinerea (Bc), a necrotrophic fungus responsible of the Botrytis bunch rot (Br) in grapevine. In Botrytis genome, PMEs as well as other CW degrading enzymes have been identified as virulence factors. To further characterize the PME gene family in grapevine and in Botrytis bunch rot, the latest Vitis vinifera (Vv) genome assembly and annotation were revised and through sequence homology search, a total of 62 VvPME domain containing proteins were identified, 16 more than in a previous report. The in-silico analysis of the family by means of the Vitis gene expression database VESPUCCI as well as Aggregated Gene Co-expression Network approach (AggGCNs) allowed us to identify and enrich gene co-expression modules and build gene co-expression networks. Interestingly, one of the co-expression modules showed a high modulation in presence of Bc infection and particular attention was paid to it. To further investigate this VvPME gene module, their expression level in different organs and developmental stages from two grapevine cultivars with divergent Bc susceptibility was investigated. Furthermore, berries were artificially infected with Bc at mature stage to evaluate PME gene expression level and the role in the grapevine bunch rot susceptibility. The results obtained contribute to characterize the VvPME gene family and the role of specific members in the grapevine-Bc interaction and to select specific members candidate to the control of Bc-Br in grapevine.

#### BACKGROUND

PMEs are CW modifying enzymes, responsible of the de-methylesterification of pectin, component of the primary CW, and their expression depends on tissue/organ and on developmental stage. PMEs form a large family also in grapevine (indeed 47 different isoforms were reported by Khan et al, 2019).

The role of PMEs has been associated with diverse physiological processes such as root tip elongation, leaf growth, and fruit softening (Pelloux et al, 2007). Differences in the degree of pectin methylesterification and PME activity have also been described to contribute to different virulence of the pathogen (Fan et al., 2017) as well to different susceptibility of the host plant (Raiola et al., 2011, Del Corpo et al., 2020). The overexpression of PME1 in Fragaria vesca, with higher PME gene expression, PME activity and higher esterification degree, resulted in an increased resistance to Bc (Osorio et al, 2008). In Arabidopsis thaliana, several pathogens can alter the PME activity, and thereby induce plant immunity (Bethke et al, 2014) mediated by de-methylesterified oligogalacturonides.

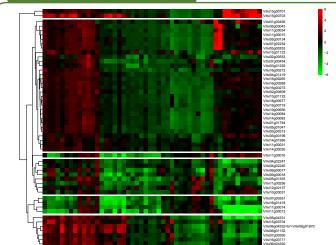
The PME structure is characterised by a PME domain (Pfam01095) and, in some cases, by a N-Terminal PRO-region, similar to a PMEI domain (Pfam04043). Depending on the presence of the PRO-region, PMEs have been classified into Group 1 (PME domain) or Group 2 (PME and PMEI domains) (Pelloux et al., 2007).

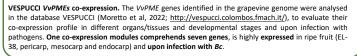
#### 1. VvPME GENES IDENTIFICATION

The latest version of the V. vinifera reference genome and annotation (PN40024.v4.1; https://integrape.eu/resources/genes-genomes/) was analysed to find PME and PMEI (PME inhibitor) domain containing proteins against the Pfam (release 35) protein domain database (El-Gebali et al., 2019) using HMMER (Sonnhammer et al., 1998), with an e-value lower than 1x10<sup>-5</sup>. From a total of 41732 sequences analysed, 62 PME domain containing proteins were identified (16 more than previously reported), 29 belonging to Group 1 and 33 to Group 2



### 2. VESPUCCI CO-EXPRESSION ANALYSIS





#### REFERENCES

Bethke G, et al. (2014) Arabidopsis PECTIN METHYLESTERASEs contribute to immunity against Pseudomonas syringae. Plant Physiol 164: 1093–1107

Canaguier A,, et al (2017) A new version of the grapevine reference genome assembly (12X.v2) and of its annotation (VCost.v3).

Genomics Data 14: 56–52 Del Corpo, D. et al. (2020) AFMPE17 is a functional Arabidopsis thaliana pectin methylesterase regulated by its PRO region that triggers PME activity in the resistance to Botrytis cinerea. Molecular Plant Pathology. 21:1620–1633. Fan H, et al. (2017) Pectin methylesterases contribute the pathogenic differences between races 1 and 4 of Fusarium oxysporum is p. cubenes. Sci Rep 7: 1–16. Khan N, et al. (2019) Genome-wide identification and expression profiling of the polygalacturonase (PG) and pectin methylesterase (PME) genes in grapevine (Vits unifera I.). Int. J. Mol. Sci. 2019, 20, 3180 Moretto N, et al. (2023) A COMPASS for VESPUCCI: A FAIR Way to Explore the Grapevine Transcriptomic Landscape. Front. Plant Sci. 13:815443.

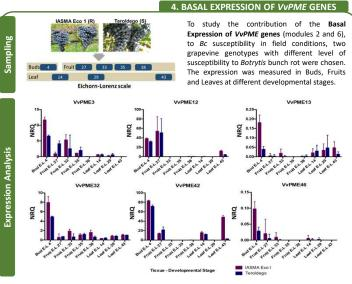
Moretto M, et al. (2022) a Common State St

fE

## 3. PHYLOGENY AND EXPRESSION

A phylogenetic tree was generated with the 63 aminoacid sequences containing a PME domain, aligned with MUSCLE and using the Maximum likelihood method (Bootstrap 1000 replicates). Group 1 (red circle) and 2 (green circle) PMEs are differentiated in the tree and cluster in two distinct groups.

The expression level of the 63 VvPME genes in four grapevine Bc infection RNAseq experiments was analysed (PRJNA281236, PRINA414966, PRJNA336478, PRJNA611792). The heatmap (Fold Change(log<sub>2</sub>) Treatment vs Control) shows an induction of the genes Vitvi06g04332 (VvPME8), Vitvi06g01870 (VvPME9), Vitvi06g01152 (VvPME10), Vitvi06g4330, Vitvi06g04331 (VvPME11), Vitvi15g00704 (VvPME12), Vitvi16g00717 (VvPME13), Vitvi07g00350 (VvPME1). All these genes belong to the same co-expression module (Panel 2. VESPUCCI CO-EXPRESSION ANALYSIS). Other upregulated genes in *Bc* infection experiments are Vitvi02g00553 (VvPME42) and Vitvi11g00256 (VvPME37).



The expression of selected VvPME genes was measured by RT-gPCR. The most significant results for VvPME3 (Vitvi11g00014), VvPME12, VvPME13, VvPME32 (Vitvi14g01995), VvPME42, VvPME46 are here shown. VvPME12, VvPME13 and VvPME42 and VvPME46, highly upregulated in Bc infection (Panel 3) are not expressed in the fruit in the stages from hard green berry till harvest, while they are expressed in bud, fruit setting (EL27) and in the leaf. Interestingly, all the genes tested show lower expression levels in Buds (E-L 4) in the Bc susceptible cultivar Teroldego than in Eco I. Differential expression was also observed for VvPME12 in senescent leaves (E-L 43), for VvPME32 in green fruit and ripe stages (E-L 33 and E-L 38) as well as in senescent leaves for VvPMF42

The amplification of VvPME10 (Vitvi06g01152), the putative orthologue of AtPME17, and VvPME8, VvPME9, VvPME11, highly expressed during Bc infection (Panel 3), is not shown because it was technically challenging due to the high sequence similarity of these PME genes

## CONCLUSIONS AND PERSPECTIVES

The genome-wide characterization of VvPME gene family allowed the identification of members putatively involved in Bc-grapevine interaction in fruit and other organs. The gene expression analysis in infected tissues of genotypes with divergent susceptibility to Bc together with functional analysis will provide new targets for Bc control by genetic improvement or new breeding technologies (NBTs).

## ACKNOWLEDGEMENTS

We thank CAVIRO, co-funder of the PhD Project "New Strategies for Botrytis Bunch Rot Control for a Sustainable Viticulture", in which the present work is framed